Multideck Display Chillers

Stylish | Performance | Merchandiser

From convenience stores and cafes to bakeries and supermarkets the new, highly sophisticated Foster Multideck range comprises a compact but high-volume 'Slimline' cabinet alongside the ultimate, large capacity 'Pro' cabinet range.



Keep your grab-and-go products well displayed, looking good and tasting fresh...

Multideck | Professional Merchandising

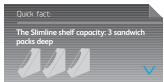




Image left: Slimline Multideck with lockable security shutter and solid end panels

Quick fact:

> Intelligent controller ensures even temperature retention throughout – keeping your food fresher for longer





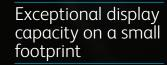
> Now with lockable security shutter available across the Slim and Pro ranges



features & benefits

- > Exemplary British design and manufacturing
- > Class leading capacity and features
- Unbeatable reliability across a range of 20 models
- Lockable security shutter available across th range – keeping your goods safe overnight and preventing tampering
- > Bright, clean and energy efficient LED lighting


- > High quality food safe 304 stainless steel finish for easy wipe clean efficiency
- > Fully automatic defrost for efficient operation
- > Intelligent controller with easy to read digital display
- Advanced airflow technology merchandise maintained at an even temperature throughout the unit
- Energy saving retractable 'soft closing mechanism' nightblind as standard
- > Fully removable shelves & supports for flexible positioning and easy cleaning
- > Price ticket strips fitted as standard
- > Unrivalled service and customer support
- "Built in our world class British manufacturing facility"











Pro shelf capacity: 7 Coke bottles deep

"The ultimate easy-access chiller solution"

Quick fact:

> Low energy LED lighting maximises impact of product display



Image left: Pro Multideck with nightblind and glass end panels

Energy saving strip curtain Optional Optional Optional Optional Optional Optional Refrigerant R404a R4

Nightblind with glass end panels models are supplied with 2x vertical side mounted full length LED lights whilst Roller shutter and full solid end panel models are supplied with Top prounted full width LED.

| Pro Multideck Nightblind with glass end panels | FMPRO900NG | FMPRO1200NG | FMPRO1500NG | FMPRO1800NG |
|---|---------------------|-----------------------|-----------------------|-----------------------|
| | | | | |
| | | | | |
| Shelf 1-4 dimensions/Base depths (mm) | 793 x 450/793 x 465 | 1093 x 450/1093 x 465 | 1393 x 450/1393 x 465 | 1693 x 450/1693 x 465 |
| Temperature rating | M2 (+2/+4°C) | M2 (+2/+4°C) | M2 (+2/+4°C) | M2 (+2/+4°C) |
| Energy saving strip curtain | Optional | Optional | Optional | Optional |
| Refrigerant | R404a | R404a | | |
| Pro Multideck Roller shutter and full solid end panels | FMPR0900RF | FMPRO1200RF | FMPRO1500RF | FMPR01800RF |
| | 895 x 775** x 1995 | 1195 x 775** x 1995 | 1495 x 775** x 1995 | 1795 x 775** x 1995 |

Florinticleck in continuous and panels models are supplied with 2x vertical side mounted full length LED lights whilst Roller shutter and full solid and panel models are supplied with Top mounted full width LED mounted full with LED mounted full width LED mounted full width