

Combi Steamer

Project
Item
Quantity
FCSI section
Approval
Date

Model

Convotherm 4 easyDial

easyDial

- 6+1 Shelves GN 2/1
- Electric
- Boiler
- Right-hinged door





Essential Features

- ACS+ (Advanced Closed System +) operating modes: Steam, Combi-steam, Convection
- ACS+ Extra Functions:
 - Crisp&Tasty 5 moisture-removal settings
 - $^{\circ}$ BakePro 5 levels of traditional baking
 - O HumidityPro 5 humidity settings
 - Controllable fan 5 speed settings
- easyDial: all functions can be set on one operating level
- Semi-automatic cleaning system
- HygienicCare
- USB port integrated in the control panel
- TriColor indicator ring indicates the current operating status
- Steam generated by high-performance boiler outside the cooking chamber
- Right-hinged appliance door

Standard Equipment

- ACS+ operating modes:
 - Steam (30-130°C) with guaranteed steam saturation
 - Combi-steam (30-250°C) with automatic humidity adjustment
 - O Convection (30-250°C) with optimized heat transfer
- HygienicCare: safety through antibacterial surfaces
 - easyDial control panel
 - Door handle and recoil hand shower
- easyDial user interface:
 - Central control unit, Convotherm Dial (C-Dial)
 - Digital display
 - Regenerating function regenerates products to their peak level
 - 99 cooking profiles containing up to 9 steps
- Multi-point core temperature sensor
- Door handle with safety latch and sure-shut function
- RS232 and RS485 interface
- Data storage for HACCP and pasteurization figures
- Preheat and Cool down function

Options

- ConvoClean fully automatic cleaning system, including optional single-measure dispensing
- Steam and vapour removal (built-in condensation hood)
- Grill model with grease collection
- Ship model
- Ethernet / LAN interface
- Available in various voltages
- Sous-vide sensor, with external socket
- Core temperature sensor, with external socket

Accessories

- ConvoLink HACCP and cooking-profile management PC software
- ConvoVent 4 / ConvoVent 4+ condensation hoods
- Signal tower indicates the current operating status at a distance
- Banquet system (optionally as a package or individually)
 - Plate rack
 - Shelf rack
 - Transport trolley
 - Thermal cover
- Oven stands in various sizes and designs
- Racks, choice of GN or BM versions (BM = standard baking sheet size)
- Stacking kits
- Care products



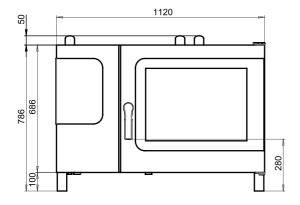


Dimensions

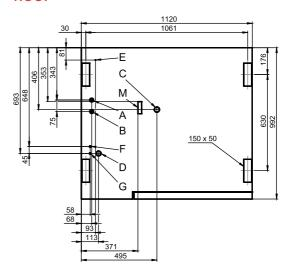
Weights

Views

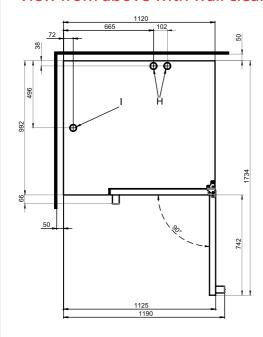
Front view



Connection positions in appliance floor



View from above with wall clearances



- ces
- Soft-water connection G 3/4"
- **B** Hard-water connection G 3/4"
- C Drain connection DN 50
- **D** Electrical supply
- **E** Equipotential bonding
- **F** Nozzle-detergent connection
- **G** Cleaning-fluid connection
- H Air vent Ø 50 mm
- I Ventilation port Ø 50 mm
- M Safety overflow 80 mm x 25 mm

Installation instructions

Tilt	
Absolute tilt of appliance in operation*	may 2° (3.4%)

*Adjustable appliance feet included as standard to compensate for any differences in level across the mounting surface.

Dimensions and weights

Dimensions including packaging	
Width	1410 mm
Depth	1175 mm
Height	1105 mm
Weight including packaging	
Including cleaning system	kg
Safety clearances*	
Rear	50 mm
Right	50 mm
Left (larger gap recommended for servicing)	50 mm
Top (for ventilation)	500 mm

^{*}Heat sources must lie at a minimum distance of 50 cm from the appliance.



Loading

Electrical supply

Water

Loading capacity

Max. number of food containers	
GN 1/1 (with standard rack)	12+2
GN 2/1 (with standard rack)	6+1
600 x 400 baking sheet (with appropriate rack)	10
Plates max. Ø 32 cm, Ring spacing 66 mm	33
Plates max. Ø 32 cm, Ring spacing 79 mm	27
Maximum loading weight	

Maximum loading weight

GN 1/1 / 600 x 400

Per combi steamer 60 kg Per shelf 15 kg

Electrical supply

3N~ 400V 50/60Hz (3/N/PE)*

Rated power consumption	19.5 kW
Rated current	28.1 A
Fuse	35 A
RCD (GFCI), frequency converter (single phase)	Type A (recommended), type B/F (optional)
Recommended conductor cross-section**	5G6
3~ 230V 50/60Hz (3/PE)*	
3~ 230V 50/60Hz (3/PE)* Rated power consumption	19.3 kW
	19.3 kW 48.5 A
Rated power consumption	17.5

Recommended conductor cross-section**

3~ 200V 50/60Hz (3/PE)*

Rated power consumption	19.3 kW
Rated current	55.8 A
Fuse	63 A
RCD (GFCI), frequency converter (single phase)	Type A (recommended), type B/F (optional)
Recommended conductor cross-section**	4G16

4G16

Water connection

Water supply	
Water supply	$2\times G$ 3/4" permanent connection, optionally including connecting pipe (min. DN13 / 1/2")
Flow pressure	150 - 600 kPa (1.5 - 6 bar)
Appliance drain	
Drain version	Permanent connection (recommended) or funnel waste trap
Туре	DN50 (min. internal Ø: 46 mm)
Slope for waste-water pipe	min. 5% (3°)

Water quality

Water quality	Drinking water
Total hardness	
Cleaning, recoil hand shower, boiler	4 - 20 °dh / 70 - 360 ppm / 7 - 35 °TH / 5 - 25 °e
Properties	
рН	6.5 - 8.5
Cl ⁻ (chloride)	max. 100 mg/l
Cl ₂ (free chlorine)	max. 0.2 mg/l
SO ₄ ²⁻ (sulphate)	max. 150 mg/l
Fe (iron)	max. 0.1 mg/l
Temperature	max. 40 °C
Electrical conductivity	min. 20 μS/cm

Water consumption

Cooking (total)	
Ø consumption	7.2 l/h
Max. water flow rate	15 l/min

 $[\]hbox{*Connection to an energy optimization system as standard.}\\$

^{**}Recommended conductor cross-section for wires laid uncovered in air up to 5 m in length.



Emissions

Accessories

Emissions

Heat output

 Latent heat
 2100 kJ/h / 0.58 kW

 Sensible heat
 2500 kJ/h / 0.69 kW

Waste water temperature max. 80 °C

Noise during operation max. 70 dBA

ACCESSORIES

(Please refer to the Accessories catalog for detailed information)

Stacking kit

appliance)

Permitted combinations (Electric appliance on electric

6.10 on 6.10 6.10 on 10.10 6.20 on 6.20

6.20 on 10.20

Please observe the following points:

- This document is to be used solely for planning purposes.
- Please refer to the Installation instructions for further technical data and guidance on installation and positioning.





