

# Combi Steamer

Project	
Item	
Quantity	
FCSI section _	
Approval	
Date	

### Model

## Convotherm 4 easyTouch

- easyTouch
- 20 Shelves GN 1/1
- Electric
- Injection
- Disappearing door





### **Essential Features**

- ACS+ (Advanced Closed System +) operating modes: Steam, Combi-steam, Convection
- ACS+ Extra Functions:
  - Crisp&Tasty 5 moisture-removal settings
  - O BakePro 5 levels of traditional baking
  - O HumidityPro 5 humidity settings
  - Controllable fan 5 speed settings
- easyTouch 9" full-touch screen
- ConvoClean+ fully automated cleaning system with eco, express and regular modes, including optional single-measure dispensing
- Ethernet / LAN interface
- HygienicCare
- USB port integrated in the control panel
- TriColor indicator ring indicates the current operating status
- Steam generated by injecting water into the cooking chamber
- Disappearing door: more space and greater safety at work

## Standard Equipment

- ACS+ operating modes:
  - Steam (30-130°C) with guaranteed steam saturation
  - Combi-steam (30-250°C) with automatic humidity adjustment
  - O Convection (30-250°C) with optimized heat transfer
- HygienicCare: safety through antibacterial surfaces
  - easyTouch control panel
  - O Door handle and recoil hand shower
- easyTouch user interface:
  - O Full 9" full-touch screen
  - O Press&Go automatic cooking using quick-select buttons
  - TrayTimer load management for different products at the same time
  - O Regenerate+ versatile regenerating function with preselect
  - o ecoCooking energy-save function
  - Low-temperature cooking / Delta-T cooking
  - Ocok&Hold cooking and holding in one process
  - 399 cooking profiles containing up to 20 steps
  - On-screen Help with topic-based video function
  - Starting time preselect
- Multi-point core temperature sensor
- Door handle with safety latch
- Built-in preheat bridge
- RS232 and RS485 interface
- Data storage for HACCP and pasteurization figures
- Preheat and Cool down function

## **Options**

- Steam and vapour removal (built-in condensation hood)
- Ship model
- Available in various voltages
- Sous-vide sensor, with external socket
- Core temperature sensor, with external socket

### Accessories

- ConvoLink HACCP and cooking-profile management PC software
- ConvoVent 4 / ConvoVent 4+ condensation hoods
- Signal tower indicates the current operating status at a distance
- Banquet system (optionally as a package or individually)
  - Plate loading trolley
  - Loading trolley
  - Thermal cover
- Care products



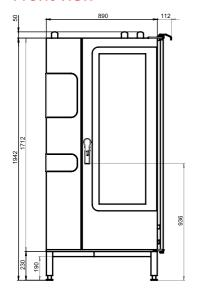


## **Dimensions**

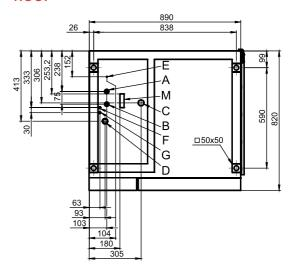
## Weights

### **Views**

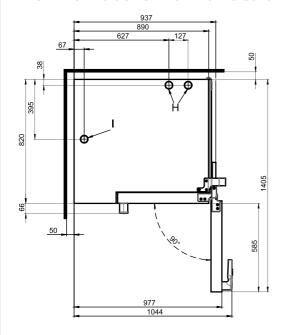
### Front view



# Connection positions in appliance floor



## View from above with wall clearances



- A Soft-water connection G 3/4"
- **B** Hard-water connection G 3/4"
- C Drain connection DN 50
- **D** Electrical supply
- **E** Equipotential bonding
- **F** Nozzle-detergent connection
- **G** Cleaning-fluid connection
- H Air vent Ø 50 mm
- I Ventilation port Ø 50 mm
- M Safety overflow 80 mm x 25 mm

## Installation instructions

#### Tilt

Absolute tilt of appliance in operation\*

max. 2° (3.4%)

## Dimensions and weights

Dimensions including packaging	
Width	1150 mm
Depth	1000 mm
Height	2185 mm
Weight including packaging	
Including cleaning system	kg
Safety clearances*	
Rear	50 mm
Right-hand side (disappearing door open at 90° angle)	100 mm
Right-hand side (disappearing door retracted)	160 mm
Left (larger gap recommended for servicing)	50 mm
Top (for ventilation)	500 mm

<sup>\*</sup>Heat sources must lie at a minimum distance of 50 cm from the appliance.

<sup>\*</sup>Adjustable appliance feet included as standard to compensate for any differences in level across the mounting surface.



## Loading

## **Electrical supply**

### Water

## Loading capacity

Max. number of food containers	
GN 1/1 (with standard loading trolley)	20
600 x 400 baking sheet (with appropriate loading trolley)	17
Plates max. Ø 32 cm, Ring spacing 66 mm	61
Plates max. Ø 32 cm, Ring spacing 79 mm	50
Maximum loading weight	
GN 1/1 / 600 x 400	
Per combi steamer	100 kg
Per shelf	15 kg

## **Electrical supply**

## 3N~ 400V 50/60Hz (3/N/PE)\* Rated power consumption

Rated current	56.2 A
Fuse	63 A
RCD (GFCI), frequency converter (single phase)	Type A (recommended), type B/F (optional)
Recommended conductor cross-section**	5G16
3~ 230V 50/60Hz (3/PE)*	
Rated power consumption	38.2 kW
Rated current	Α
Fuse	Α
RCD (GFCI), frequency converter (single phase)	Type A (recommended), type B/F (optional)

38.9 kW

4G35

### 3~ 200V 50/60Hz (3/PE)\*

Recommended conductor cross-section\*\*

Rated power consumption	38.2 kW
Rated current	110,4 A
Fuse	125 A
RCD (GFCI), frequency converter (single phase)	Type A (recommended), type B/F (optional)
Recommended conductor cross-section**	4G50

<sup>\*</sup>Connection to an energy optimization system as standard.

## Water connection

Water supply	
Water supply	2 x G 3/4" permanent connection, optionally including connecting pi- pe (min. DN13 / 1/2")
Flow pressure	150 - 600 kPa (1.5 - 6 bar)
Appliance drain	
Drain version	Permanent connection (recommen ded) or open tank or channel/gully
Type	DN50 (min. internal Ø: 46 mm)
Slope for waste-water pipe	min. 5% (3°)

## Water quality

Water quality	Drinking water (install water treatment system if necessary)
	Treated tap water for water injection
	Untreated tap water for cleaning, recoil hand shower
Total hardness	
Injection (soft water)	4 - 7 °dh / 70 - 125 ppm / 7 - 13 °TH / 5 - 9 °e
Cleaning, recoil hand shower (hard water)	4 - 20 °dh / 70 - 360 ppm / 7 - 35 °TH / 5 - 25 °e
Properties	
рН	6.5 - 8.5
Cl <sup>-</sup> (chloride)	max. 100 mg/l
Cl <sub>2</sub> (free chlorine)	max. 0.2 mg/l
SO <sub>4</sub> <sup>2-</sup> (sulphate)	max. 150 mg/l
Fe (iron)	max. 0.1 mg/l
Temperature	max. 40 °C
Electrical conductivity	min. 20 μS/cm

## Water consumption

Cooking (total)	
Ø consumption	12.2 l/h
Max. water flow rate	15 l/min
<b>Cooking</b> (values for selecting the capacity of the water treatment system)	
Ø consumption (water 4-7 °dh)	8.1 l/h
Max. consumption (water 4-7 °dh)	0.6 l/min

<sup>\*\*</sup>Recommended conductor cross-section for wires laid uncovered in air up to 5 m in length.



## **Emissions**

## **Accessories**

### **Emissions**

**Heat output** 

 Latent heat
 6900 kJ/h / 1.92 kW

 Sensible heat
 8900 kJ/h / 2.47 kW

Waste water temperature max. 80 °C

Noise during operation max. 70 dBA

#### Please observe the following points:

- This document is to be used solely for planning purposes.
- Please refer to the Installation instructions for further technical data and guidance on installation and positioning.

