

# Combi Steamer

Project
ltem
Quantity
FCSI section
Approval
Date

### Model

### Convotherm 4 easyDial

### easyDial

- 10+1 Shelves GN 1/1
- Electric
- Boiler
- Disappearing door





### **Essential Features**

- ACS+ (Advanced Closed System +) operating modes: Steam, Combi-steam, Convection
- ACS+ Extra Functions:
  - Crisp&Tasty 5 moisture-removal settings
  - $^{\circ}$  BakePro 5 levels of traditional baking
  - O HumidityPro 5 humidity settings
  - Controllable fan 5 speed settings
- easyDial: all functions can be set on one operating level
- Semi-automatic cleaning system
- HygienicCare
- USB port integrated in the control panel
- TriColor indicator ring indicates the current operating status
- Steam generated by high-performance boiler outside the cooking chamber
- Disappearing door: more space and greater safety at work

## Standard Equipment

- ACS+ operating modes:
  - Steam (30-130°C) with guaranteed steam saturation
  - Combi-steam (30-250°C) with automatic humidity adjustment
  - O Convection (30-250°C) with optimized heat transfer
- HygienicCare: safety through antibacterial surfaces
  - easyDial control panel
  - O Door handle and recoil hand shower
- easyDial user interface:
  - O Central control unit, Convotherm Dial (C-Dial)
  - Digital display
  - Regenerating function regenerates products to their peak level
  - 99 cooking profiles containing up to 9 steps
- Multi-point core temperature sensor
- Door handle with safety latch and sure-shut function
- RS232 and RS485 interface
- Data storage for HACCP and pasteurization figures
- Preheat and Cool down function

### **Options**

- ConvoClean fully automatic cleaning system, including optional single-measure dispensing
- Steam and vapour removal (built-in condensation hood)
- Grill model with grease collection
- Ship model
- Ethernet / LAN interface
- Available in various voltages
- Sous-vide sensor, with external socket
- Core temperature sensor, with external socket

### **Accessories**

- ConvoLink HACCP and cooking-profile management PC software
- ConvoVent 4 / ConvoVent 4+ condensation hoods
- Signal tower indicates the current operating status at a distance
- Banquet system (optionally as a package or individually)
  - Plate rack
  - Shelf rack
  - Transport trolley
  - Thermal cover
- Oven stands in various sizes and designs
- Racks, choice of GN or BM versions (BM = standard baking sheet size)
- Stacking kits
- Care products



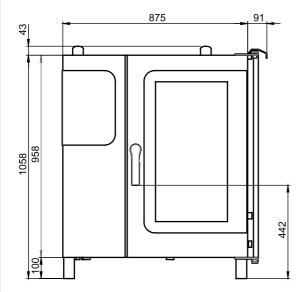


### **Dimensions**

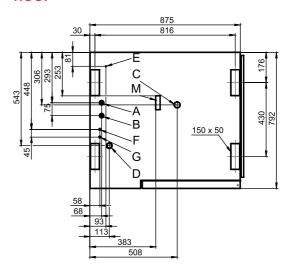
### Weights

### **Views**

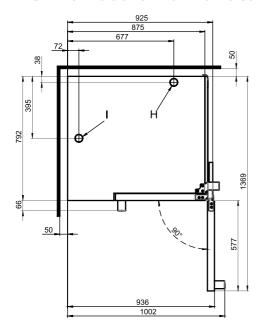
### Front view



# Connection positions in appliance floor



### View from above with wall clearances



- Soft-water connection G 3/4"
- **B** Hard-water connection G 3/4"
- C Drain connection DN 50
- **D** Electrical supply
- **E** Equipotential bonding
- **F** Nozzle-detergent connection
- **G** Cleaning-fluid connection
- H Air vent Ø 50 mm
- Ventilation port Ø 50 mm
- M Safety overflow 80 mm x 25 mm

### Installation instructions

### Tilt

Absolute tilt of appliance in operation\* max. 2° (3.4%)

\*Adjustable appliance feet included as standard to compensate for any differences in level across the mounting surface.

# Dimensions and weights

Dimensions including packaging	
Width	1130 mm
Depth	950 mm
Height	1310 mm
Weight including packaging	
Including cleaning system	171 kg
Safety clearances*	
Rear	50 mm
Right-hand side (disappearing door open at 90° angle)	75 mm
Right-hand side (disappearing door retracted)	130 mm
Left (larger gap recommended for servicing)	50 mm
Top (for ventilation)	500 mm

<sup>\*</sup>Heat sources must lie at a minimum distance of 50 cm from the appliance.



# Loading

# **Electrical supply**

### Water

# Loading capacity

Max. number of food containers	
GN 1/1 (with standard rack)	10+1
600 x 400 baking sheet (with appropriate rack)	8
Plates max. Ø 32 cm, Ring spacing 66 mm	32
Plates max. Ø 32 cm, Ring spacing 79 mm	26
Maximum loading weight	
GN 1/1 / 600 x 400	
Per combi steamer	50 kg
Per shelf	15 kg

# **Electrical supply**

#### 3N~ 400V 50/60Hz (3/N/PE)\*

Rated power consumption	19.5 kW
Rated current	28.1 A
Fuse	35 A
RCD (GFCI), frequency converter (single phase)	Type A (recommended), type B/F (optional)
Recommended conductor cross-section**	5G6
3~ 230V 50/60Hz (3/PE)*	
3~ 230V 50/60Hz (3/PE)* Rated power consumption	19.3 kW
	19.3 kW 48.5 A
Rated power consumption	

Recommended conductor cross-section\*\*

3~ 200V 50/60Hz (3/PE)\*

3~ 200V 30/60HZ (3/PE)*	
Rated power consumption	19.3 kW
Rated current	55.8 A
Fuse	63 A
RCD (GFCI), frequency converter (single phase)	Type A (recommended), type B/F (optional)

4G16

Recommended conductor cross-section\*\*

# Water connection

Water supply	
Water supply	$2\times G$ 3/4" permanent connection, optionally including connecting pipe (min. DN13 / 1/2")
Flow pressure	150 - 600 kPa (1.5 - 6 bar)
Appliance drain	
Drain version	Permanent connection (recommended) or funnel waste trap
Type	DN50 (min. internal Ø: 46 mm)
Slope for waste-water pipe	min. 5% (3°)

# Water quality

Water quality	Drinking water
Total hardness	
Cleaning, recoil hand shower, boiler	4 - 20 °dh / 70 - 360 ppm / 7 - 35 °TH / 5 - 25 °e
Properties	
рН	6.5 - 8.5
Cl <sup>-</sup> (chloride)	max. 100 mg/l
Cl <sub>2</sub> (free chlorine)	max. 0.2 mg/l
SO <sub>4</sub> <sup>2-</sup> (sulphate)	max. 150 mg/l
Fe (iron)	max. 0.1 mg/l
Temperature	max. 40 °C
Electrical conductivity	min. 20 μS/cm

# Water consumption

Cooking (total)	
Ø consumption	6.0 l/h
Max. water flow rate	15 l/min

<sup>\*</sup>Connection to an energy optimization system as standard.

<sup>\*\*</sup>Recommended conductor cross-section for wires laid uncovered in air up to 5 m in length.



# **Emissions**

### **Accessories**

### **Emissions**

**Heat output** 

Latent heat 3500 kJ/h / 0.97 kW Sensible heat 4500 kJ/h / 1,25 kW

Waste water temperature max. 80 °C

Noise during operation max. 70 dBA

### **ACCESSORIES**

(Please refer to the Accessories catalog for detailed information)

### Stacking kit

appliance)

**Permitted combinations** (Electric appliance on electric

6.10 on 6.10 6.10 on 10.10 6.20 on 6.20

6.20 on 10.20

### Please observe the following points:

- This document is to be used solely for planning purposes.
- Please refer to the Installation instructions for further technical data and guidance on installation and positioning.



Tel: +49(0)8847 67-0 Fax: +49(0)8847 414



